

ANNUAL REPORT FAIRMED FOUNDATION, Sri Lanka 2014



FAIRMED FOUNDATION SRI LANKA



ANNUAL REPORT 2014 FAIRMED FOUNDATION, SRI LANKA

Compiled by

Dr. Nayani Suriyarachchi MBBS, MSc (Community Medicine) Project Manager

Published by

FAIRMED FOUNDATION, Sri Lanka No. 20/74- 1/1, Fairfield Gardens, Colombo 08 Sri Lanka +94 11 7 202 402/ +94 11 3 159 011 www.fairmed.ch

Printed by

New Karunadhara Press & Book Depot 97, Maligakanda Road, Colombo 10, Sri Lanka



| Cont | ents |
|---|------|
| Introduction | 05 |
| Leprosy Control activities at the National Level | 07 |
| Performance of Leprosy Control at the National Level 2014 | 09 |
| Assistance for Leprosy Control in the Districts by FAIRMED FOUNDATION | 10 |
| Utilization of funds by districts in 2014 (on LKR by cost center) | 25 |
| Lessons learnt | 27 |
| Future | 28 |



Company Profile

Name of Company

FAIRMED FOUNDATION, SRI LANKA

Office Address

No. 20/74- 1/1, Fairfield Gardens, Colombo 08 Sri Lanka

Registration Number

FC 1005

Representative for Sri Lanka

Nimal D. Kasturiaratchi MBBS, Ph.D

Project Manager

Dr. Nayani Suriyarachchi MBBS, MSc (Community Medicine)

Administration and Monitoring Officer

Ms. Chaminie Wijayalath BSc, MBA

Company Secretary

Mr. Prasantha Abeykoon Bsc, ACA, FSCMA, MBA

Auditors

Jayasinghe & Co Charted Accountants 94/12, Kirulapona Avenue, Colombo 5

Bankers

National Development Bank PLC Sri Lanka



Introduction about the Organization

Throughout the year 2014, FAIRMED FOUNDATION has continued to support the Leprosy control activities by partnering with the Anti Leprosy Campaign (ALC), Ministry of Health and with five selected Districts namely Ampara, Gampaha, Colombo, Puttalam and Hambantota. The districts were selected on the basis of the new case detection rates reported and Letters of Grant were signed with the ALC and respective health authorities in the districts, to fund the activities identified according to the National Plan of action for the Control of Leprosy for the years 2014 – 2016.

Assistance by FAIRMED FOUNDATION was directly to the district level and was implemented through the Provincial Health Authorities in the five districts supported by FAIRMED FOUNDATION. In the rest of the districts, the Anti Leprosy Campaign utilized funds received from the Government and World Health organization (WHO), to conduct activities.

A Programme Assistant was recruited to the ALC and four District Programme Assistants were recruited to the districts except for Puttalam to assist in the implementation of the activities in the Districts.

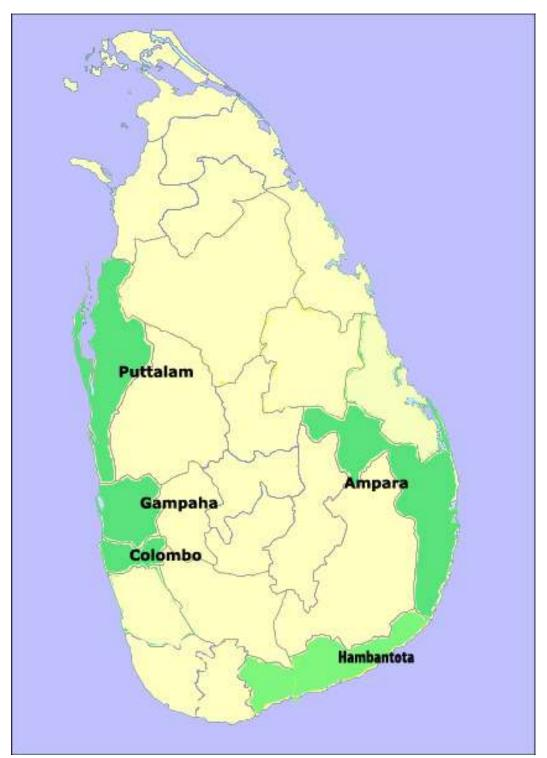
FAIRMED FOUNDATION in Sri Lanka is the official Representative for the ILEP (International Leprosy Association) and the Colombo office provides funds and technical backstopping for the projects.

In the year 2014, the team at the Sri Lanka office consisted of three persons namely, an administration & monitoring officer on a permanent basis, a finance officer on a temporary basis, in addition to the Country Representative. A Project Manager was recruited to the organization in September to carry out the activities associated with organization.

In July 2014, FAIRMED FOUNDATION moved the office premises to it's present location.



Map of Sri Lanka showing the Districts supported by FAIRMED FOUNDATION for Leprosy Control activities





Leprosy Control Activities supported at the National Level

FAIRMED FOUNDATION assisted the Anti Leprosy Campaign, Ministry of Health in conducting activities identified according to the National Action Plan.

The main activities supported by FAIRMED FOUNDATION in 2014 at National Level are as follows.

Outcome 3: All aspects of quality clinical management are not accounted for at the service delivery points

Physiotherapy and Occupational Therapy services for Leprosy patients regularized

The Physiotherapist attached to the Anti Leprosy Campaign was trained for four weeks on management of disability care at TLM Hospital, Naini, Allahabad, India in November 2014.

Outcome 5: Trained Human Resources Available For Leprosy Control

Overseas Training provided for the Public Health Inspectors at the Anti Leprosy Campaign

A Three week training was provided for the two Public Health Inspectors (PHII) in the Anti Leprosy Campaign at TLM Hospital, Naini, Allahabad, India in March 2014.

Outcome 6: Project Activities Adequately Monitored

FAIRMED FOUNDATION has assisted the Anti Leprosy Campaign to conduct the following meetings to monitor the activities carried out at the district level.

- a. Two workshops were conducted to develop "Dash Board Indicators"
- b. Three technical working group meetings were conducted to develop IEC/BCC materials
- c. Two National Advisory Committee Meetings was held under the chairmanship of the Director General of Health Services (DGHS).
- d. A National Steering Committee Meeting with the participation of the relevant stakeholders

Further, IT equipment was procured by FAIRMED FOUNDATION for the Anti Leprosy Campaign.



A summary of FAIRMED FOUNDATION support provided to the Anti Leprosy Campaign in 2014 is given below:

FAIRMED FOUNDATION EXPENSES INCURRED DURING THE YEAR 2014 FOR THE ANTI LEPROSY CAMPAIGN

| Description | Amount (LKR) |
|--|-----------------|
| National level Workshop to develop and finalize "Dash Board Indicators" for national and district levels | 21,905.00 |
| National advisory committee meetings | 3,915.00 |
| National steering committee meetings | 8,705.00 |
| Technical Working Group meetings | 30,770.00 |
| Logistical support for ALC | 358,821.00 |
| Overseas training provided for two PHIs, one Medical Officer and one Physiotherapist from ALC | 637,843.00 |
| Total LKR (USD= 8,045) | 1,061,959.00 |

Other Activities conducted at National Level

FAIRMED FOUNDATION, under the MoU signed with the Sri Lanka Medical Association (SLMA) had agreed to provide Research Grants. A sponsorship was provided to Dr. Ranthilaka Ranawaka, Consultant Dermatologist as an Author's Subscription fee for publication of accepted article to Mymensingh Medical Journal (MMJ) on Leishmaniasis.



Performance of Leprosy Control at the National Level 2014

| | NEW | МВ | <15 | F | GR2 | <1ly | >2ly | Population | NCDR | MBR | CR | DR | FR | Early | Late |
|-------------------|------------------|-----------------|-----------------|-----------------|-----------------|------------------|-----------------|----------------------|--------------------|--------------------|-------------------|--------------------|--------------------|--------------------|--------------------|
| Central | 100 | 50 | 9 | 25 | 12 | 78 | 17 | 2556350 | 3.91 | 50.00 | 9.00 | 12.00 | 25.00 | 78.00 | 17.00 |
| Kandy | 57 | 26 | 5 | 17 | 6 | 43 | 11 | 1367900 | 4.17 | 45.61 | 8.77 | 10.53 | 29.82 | 75.44 | 19.30 |
| Matale | 23 | 12 | 2 | 8 | 3 | 19 | 3 | 482229 | 4.77 | 52.17 | 8.70 | 13.04 | 34.78 | 82.61 | 13.04 |
| Nuwara Eliya | 20 | 12 | 2 | 0 | 3 | 16 | 3 | 706588 | 2.83 | 60.00 | 10.00 | 15.00 | 0.00 | 80.00 | 15.00 |
| East | 252 | 119 | 38 | 108 | 15 | 170 | 37 | 2235444 | 11.27 | 47.22 | 15.08 | 5.95 | 42.86 | 67.46 | 14.68 |
| Ampara | <mark>49</mark> | <mark>20</mark> | <mark>6</mark> | <mark>18</mark> | 3 | 29 | 8 | 270380 | 18.12 | 40.82 | 12.24 | <mark>6.12</mark> | <mark>36.73</mark> | 59.18 | 16.33 |
| Batticaloa | 101 | 44 | 21 | 44 | 2 | 76 | 5 | 525142 | 19.23 | 43.56 | 20.79 | 1.98 | 43.56 | 75.25 | 4.95 |
| Kalmunai | 80 | 44 | 10 | 37 | 8 | 51 | 18 | 377676 | 21.18 | 55.00 | 12.50 | 10.00 | 46.25 | 63.75 | 22.50 |
| Trincomalee | 22 | 11 | 1 | 9 | 2 | 14 | 6 | 378182 | 5.82 | 50.00 | 4.55 | 9.09 | 40.91 | 63.64 | 27.27 |
| North | 97 | 49 | 9 | 42 | 9 | 54 | 19 | 1293693 | 7.50 | 50.52 | 9.28 | 9.28 | 43.30 | 55.67 | 19.59 |
| Jaffna | 60 | 24 | 4 | 21 | 5 | 35 | 11 | 583378 | 10.28 | 40.00 | 6.67 | 8.33 | 35.00 | 58.33 | 18.33 |
| Kilinochchi | 2 | 2 | 0 | 1 | 1 | 0 | 0 | 112875 | 1.77 | 100.00 | 0.00 | 50.00 | 50.00 | 0.00 | 0.00 |
| Mannar | 17 | 12 | 0 | 9 | 1 | 11 | 2 | 99051 | 17.16 | 70.59 | 0.00 | 5.88 | 52.94 | 64.71 | 11.76 |
| Mullaitivu | 8 | 5 | 1 | 6 | 2 | 4 | 3 | 91947 | 8.70 | 62.50 | 12.50 | 25.00 | 75.00 | 50.00 | 37.50 |
| Vavuniya | 10 | 6 | 4 | 5 | | 4 | 3 | 171511 | 5.83 | 60.00 | 40.00 | | 50.00 | 40.00 | 30.00 |
| North Central | 175 | 86 | 12 | 61 | 15 | 111 | 45 | 1290847 | 13.56 | 49.14 | 6.86 | 8.57 | 34.86 | 63.43 | 25.71 |
| Anuradhapura | 89 | 42 | 7 | 34 | 6 | 66 | 15 | 856232 | 10.39 | 47.19 | 7.87 | 6.74 | 38.20 | 74.16 | 16.85 |
| Polonnaruwa | 86 | 44 | 5 | 27 | 9 | 45 | 30 | 403335 | 21.32 | 51.16 | 5.81 | 10.47 | 31.40 | 52.33 | 34.88 |
| North West | 212 | 115 | 14 | 86 | 19 | 131 | 44 | 2520643 | 8.41 | 54.25 | 6.60 | 8.96 | 40.57 | 61.79 | 20.75 |
| Kurunegala | 120 | 59 | 5 | 48 | 7 | 79 | 23 | 1610299 | 7.45 | 49.17 | 4.17 | 5.83 | 40.00 | 65.83 | 19.17 |
| Puttalam | <mark>92</mark> | <mark>56</mark> | 9 | <mark>38</mark> | <mark>12</mark> | <mark>52</mark> | <mark>21</mark> | <mark>759776</mark> | <mark>12.11</mark> | <mark>60.87</mark> | <mark>9.78</mark> | <mark>13.04</mark> | <mark>41.30</mark> | <mark>56.52</mark> | <mark>22.83</mark> |
| Sabaragamu | 169 | 102 | 12 | 61 | 15 | 126 | 24 | 1923052 | 8.79 | 60.36 | 7.10 | 8.88 | 36.09 | 74.56 | 14.20 |
| Kegalle | 51 | 30 | 7 | 17 | 7 | 32 | 8 | 836603 | 6.10 | 58.82 | 13.73 | 13.73 | 33.33 | 62.75 | 15.69 |
| Ratnapura | 118 | 72 | 5 | 44 | 8 | 94 | 16 | 1082277 | 10.90 | 61.02 | 4.24 | 6.78 | 37.29 | 79.66 | 13.56 |
| Sothern | 299 | 136 | 23 | 115 | 19 | 218 | 40 | 2452505 | 12.19 | 45.48 | 7.69 | 6.35 | 38.46 | 72.91 | 13.38 |
| Galle | 111 | 41 | 8 | 39 | 8 | 85 | 16 | 1058771 | 10.48 | 36.94 | 7.21 | 7.21 | 35.14 | 76.58 | 14.41 |
| Hambantota | <mark>80</mark> | <mark>41</mark> | <mark>5</mark> | <mark>31</mark> | <mark>5</mark> | <mark>53</mark> | <mark>13</mark> | <mark>596617</mark> | 13.41 | <mark>51.25</mark> | <mark>6.25</mark> | <mark>6.25</mark> | <mark>38.75</mark> | <mark>66.25</mark> | 16.25 |
| Matara | 108 | 54 | 10 | 45 | 6 | 80 | 11 | 809344 | 13.34 | 50.00 | 9.26 | 5.56 | 41.67 | 74.07 | 10.19 |
| Uva | 47 | 32 | 2 | 16 | 3 | 38 | 6 | 1381157 | 3.40 | 68.09 | 4.26 | 6.38 | 34.04 | 80.85 | 12.77 |
| Badulla | 23 | 16 | 2 | 7 | 2 | 21 | 1 | 811758 | 2.83 | 69.57 | 8.70 | 8.70 | 30.43 | 91.30 | 4.35 |
| Moneragala | 24 | 16 | 0 | 9 | 1 | 17 | 5 | 448194 | 5.35 | 66.67 | 0.00 | 4.17 | 37.50 | 70.83 | 20.83 |
| Wetern | 935 | 412 | 97 | 383 | 64 | 611 | 194 | 5181812 | 18.04 | 44.06 | 10.37 | 6.84 | 40.96 | 65.35 | 20.75 |
| Colombo | <mark>465</mark> | 193 | <mark>65</mark> | 203 | 31 | <mark>295</mark> | 101 | <mark>2309809</mark> | <mark>20.13</mark> | 41.51 | 13.98 | <mark>6.67</mark> | <mark>43.66</mark> | 63.44 | 21.72 |
| Gampaha | 263 | 145 | 15 | 96 | 22 | 177 | 54 | 2291341 | 11.48 | 55.13 | 5.70 | 8.37 | 36.50 | <mark>67.30</mark> | 20.53 |
| Kalutara | 207 | 74 | 17 | 84 | 11 | 139 | 39 | 1217260 | 17.01 | 35.75 | 8.21 | 5.31 | 40.58 | 67.15 | 18.84 |
| | 2286 | 1101 | 216 | 897 | 171 | 1537 | 426 | 20274179 | 11.28 | 48.16 | 9.45 | 7.48 | 39.24 | 67.24 | 18.64 |



A total of 2286 new cases have been detected in Sri Lanka for the year 2014 (reported as of end February 2014). Of this total 949 cases (42% of the total number of cases) have been detected in the five districts, FAIRMED FOUNDATION invested for control activities. The highest NCDRs (New Case Detection Rates) have been reported in Polonnaruwa and Kalmunai Regional Director of Health Service (RDHS) areas whilst Mullaitivu and Kilinochchi reported the highest deformity rates.

Assistance for Leprosy Control in the Districts by FAIRMED FOUNDATION

All activities at district level was implemented through the Office of the Regional Director of Health Services with the leadership of the Regional Epidemiologist and the Public Health Inspector designated for Leprosy control activities in the district. Patients were diagnosed and treated by the Consultants at the Dermatology clinics situated in the Hospitals and there are 48 Dermatology clinics situated in the country.

A Yearly Plan of Operation (YPO) was developed in the five districts by the District Leprosy Teams in consultation with the Anti Leprosy Campaign and FAIRMED FOUNDATION under the six outcomes identified in the National Action Plan for Control of Leprosy, Ministry of Health. Accordingly, the following activities were conducted by the five districts for the outcomes.

Outcome 1: Active transmission of disease curtailed

The key activities undertaken in the districts to achieve this outcome –

1. Leprosy as included in the list of notifiable diseases in 2013 should be investigated by the range PHII. Training was conducted to educate them on the steps to be followed for investigation of a case following notification.



- Colombo district conducted a special training for the Ayurveda doctors and Puttalam district trained the Medical Officers in the Out Patient department and General Practitioners, in addition to the Ayurveda doctors on clinical diagnosis of Leprosy.
- 3. In the Districts of Gampaha and Ampara, all field health staff in high endemic MOH areas were trained to counsel suspected cases.
- 4. In Ampara a training programme was conducted for PALS to make them aware of the services available in the district.

| | Provide local training to health staff | | | | | | | | | |
|---|--|----------------------------------|------------------------------|------------------------|---------------------|---------------------------|--|--|--|--|
| | District | Total funds allocated (Rs) | Total funds utilized (Rs) | Percentage utilization | No. of participants | Cost per participant (Rs) | | | | |
| 1 | Ampara | 292,746.00 | 242,888.00 | 83% | 122 | 1,990.89 | | | | |
| 2 | Puttalam | 60,000.00 | 53,516.00 | 89% | 46 | 1,163.39 | | | | |
| 3 | Colombo | 99,450.00 | 99,838.00 | 100% | 210 | 475.42 | | | | |
| 4 | Gampaha | 180,075.00 | 168,253.00 | 93% | 269 | 625.48 | | | | |
| 5 | Hambantota | 60,000.00 | 55,018.00 | 92% | 42 | 1,309.95 | | | | |

It is important to note that the cost of providing training for the health staff varied from LKR 475.00 to LKR 1990.00. The reason for this variation being that the training was on voluntary basis and therefore some had decided to refrain from participating.

- 5. The PHI Leprosy and range PHI were supported and encouraged to do home visits and to initiate contact tracing.
- 6. Awareness programmes were conducted in most of the MOH areas for all primary health care staff in the preventive and curative health sector.



- 7. In Gampaha & Puttalam districts advocacy meetings were conducted to facilitate the provision of social service allowance for patients during treatment.
- 8. An Awareness programme was conducted for the Catholic and Islamic clergy on Leprosy in Puttalam.



| | Conduct Awareness & Advocacy programmmes | | | | | | | | | |
|---|--|----------------------------------|------------------------------|------------------------|---------------------|---------------------------|--|--|--|--|
| | District | Total funds allocated (Rs) | Total funds utilized (Rs) | Percentage utilization | No. of participants | Cost per participant (Rs) | | | | |
| 1 | Ampara | 110,500.00 | 46,750.00 | 42% | 415 | 112.65 | | | | |
| 2 | Puttalam | 142,600.00 | 126,522.00 | 89% | 3042 | 41.59 | | | | |
| 3 | Colombo | 113,900.00 | 99,930.00 | 88% | 633 | 157.87 | | | | |
| 4 | Gampaha | 85,400.00 | 63,220.00 | 74% | 749 | 84.41 | | | | |
| 5 | Hambantota | 116,000.00 | 80,991.00 | 70% | 338 | 239.62 | | | | |

A total of 5177 persons from the target groups have been made aware of Leprosy in the year 2014. Further, in most of the districts except Ampara, the utilization of funds allocated for this activity has been satisfactory.

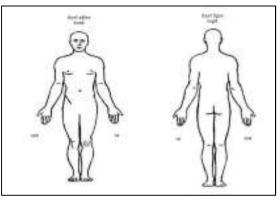


- 9. Satellite dermatology clinics were established in the districts and facilities were improved. These clinics functioned at least once a month and were conducted by the Consultant Dermatologist.
- 10. A special form was developed with a pictogram for screening of school children. This form was sent to the parents through the class teacher. The parents mark any skin patches detected and send it to school on the school screening day. This facilitates, doctors who are visiting the school to examine the children.









11. In Hambantota screening clinics were conducted at the open prison camp in Weerawila. In addition SMS were sent to consenting patients reminding them of their treatment dates.

20/06/2014 11:07



12. Screening clinics in endemic pockets were conducted by local field health staff in the Districts of Gampaha and Puttalam.



| | Conduct skin clinics | | | | | | | | | |
|---|----------------------|----------------------------------|---------------------------------|----------------------|----------------------|---------------------------------|--|---------------------------------------|-----------------------------|--|
| | District | Total funds allocated (Rs) | Total funds utilized (Rs) | % utilizati on | No. of partici pants | Cost per participant (Rs) | No. of suspect ed cases identifi ed | Cost of finding a suspected case (Rs) | No. of patien ts identified | Cost of finding a leprosy patient (Rs) |
| 1 | Ampara | 152,250.00 | 117,805.00 | 77% | 1044 | 112.84 | 785 | 150.07 | 3 | 39,268.33 |
| 2 | Puttalam | 76,250.00 | 41,700.00 | 55% | 201 | 207.46 | 29 | 1,437.93 | 8 | 5,212.50 |
| 3 | Colombo | 86,300.00 | 53,400.00 | 62% | 2096 | 25.48 | 16 | 3,337.50 | 1 | 53,400.00 |
| 4 | Gampaha | 63,750.00 | 63,650.00 | 100% | 353 | 180.31 | 15 | 4,243.33 | 7 | 9,092.86 |
| 5 | Hambantota | 25,000.00 | 11,125.00 | 45% | 51 | 218.14 | 4 | 2,781.25 | 4 | 2,781.25 |

During this year, striking differences were noticed among districts regarding the yield of skin clinics conducted. A wide variation in cost for detecting suspected cases and Leprosy patients were noted through these clinics. The utilization of funds allocated for this activity was 71% and the average cost in finding a patient was LKR 4771.00. It is important to note that this cost was only for FAIRMED FOUNDATION and this figure would be much more if the Government expenses are also added.

In addition, the following activities were conducted by the districts.

13. IEC materials were developed and printed on leprosy for field health staff. Further, a workshop was conducted for the health staff on stigma to enhance self-referral.

14. Two House to house surveys were conducted in Himidurawa and Mahakandiya Grama Niladhari areas within the Uhana MOH area in Ampara.

Outcome 2: Delayed presentation and defaulting from treatment (Deformity due to Leprosy) minimized

The key activities undertaken in the Districts were

Leprosy day activities
 Awareness & Advocacy programmes were held in the Districts for different stakeholders, and in Ampara - a Leprosy day walk was conducted in the Uhana MOH area.







Leprosy Day walk in Ampara



Awareness programme in Ampara

2. In Puttalam, a District level Media Campaign was conducted to educate the media personnel on signs, symptoms and possible complications of the disease.

Outcome 3: All Aspects of Quality Clinical Management Not Accounted For At the Service Delivery Points

The following key activities were supported by FAIRMED FOUNDATION.


 Four weeks overseas training, for six Physiotherapists attached to five hospitals from each district and ALC on management of disability care was provided at TLM Hospital, Naini, Allahabad, India in November 2014





2. A list of PALS with disabilities were identified at the district level and necessary splints were made available for these patients







3. Ulcer care kits were given to the patients in all districts and the production of sandals/ shoes was initiated in collaboration with Ceylon Leather Products PLC (DI)





Ulcer care kits







Sandal for Males

Sandal for Females



FAIRMED FOUNDATION EXPENSES INCURRED FOR SPLINTS, ULCER CARE KITS AND LEPROSY SANDALS

| | Amount |
|-------------------------|--------------|
| Description | (LKR) |
| Splints | 234,400.00 |
| Ulcer care kits | 419,991.00 |
| Leprosy sandals | 607,634.00 |
| Total LKR (USD= 9,560) | 1,262,025.00 |

4. In Gampaha all medical officers attached to the dermatology clinic were trained to perform disability assessment, while the dermatology clinic facilities were improved in Hambantota.



Outcome 4: Satisfactory Rehabilitation Services Made Available To All Leprosy Patients with Disabilities

The key activities undertaken in the Districts were

1. Improved facilities at the Rehabilitation center in the District Hospital Moratuwa in Colombo.





- 2. FAIRMED FOUNDATION supplied five Motorcycles to the Leprosy PHIs in the five FAIRMED assisted districts in order to ensure the proper functioning of Leprosy control activities in the Districts.
- 3. In the Colombo, Gampaha and Puttalam district, PAL groups were formed and regular meetings were held with them.





Outcome 5: Trained Human Resources Available For Leprosy Control

The following activities were undertaken in the Districts-

- 1. Assistance was provided to the District Leprosy Teams to conduct district workshops in identifying the learning materials and training needs of the district.
- 2. A three week overseas training was provided for 17 Public Health Inspectors and a Project Director from Sarvodaya at the TLM Hospital, Naini, Allahabad, India in March 2014.



3. Fifteen Medical officers from the five districts & ALC were provided a one week training at the Anandaban Training Center in Kathmandu, Nepal in November 2014.



| | Provide overseas training to health staff | | | | | | | | |
|---|---|-------------------------------|------------------------------|------------------------|---------------------|---------------------------------|--|--|--|
| | District | Total funds allocated (Rs) | Total funds utilized (Rs) | Percentage utilization | No. of participants | Cost per participant (Rs) | | | |
| 1 | Ampara | 1,783,823.00 | 1,242,488.00 | 70% | 7 | 177,498.29 | | | |
| 2 | Puttalam | 1,783,823.00 | 1,242,488.00 | 70% | 7 | 177,498.29 | | | |
| 3 | Colombo | 1,783,823.00 | 1,242,488.00 | 70% | 7 | 177,498.29 | | | |
| 4 | Gampaha | 1,753,823.00 | 1,212,488.00 | 69% | 6 | 202,081.33 | | | |
| 5 | Hambantota | 1,783,823.00 | 1,242,488.00 | 70% | 7 | 177,498.29 | | | |

Outcome 6: Project Activities Adequately Monitored

The key activities undertaken in the Districts were-

- 1. The facilitation of the updating of District Leprosy units in the Districts of Ampara, Gampaha and Colombo.
- 2. The provision of IT facilities to the District PHII in Leprosy to maintain district data.
- 3. The organization of an IT Training for the PHII Leprosy and Programme Assistants in the Districts in collaboration with ESOFT Computer Studies by FAIRMED FOUNDATION.
- 4. The employment of Five Project assistants by FAIRMED FOUNDATION to the Anti Leprosy Campaign and four districts (except Puttalam) to assist in the district level Leprosy control activities.
 - To support all these activities, FAIRMED FOUNDATION provided funds for fuel and stationery, to the Regional Epidemiologist and PHI Leprosy for Leprosy control activities.

| | Support with logistics | | | | | | | | | |
|---|------------------------|-------------------------------|------------------------------|------------------------|--|--|--|--|--|--|
| | District | Total funds allocated (Rs) | Total funds utilized (Rs) | Percentage utilization | | | | | | |
| 1 | Ampara | 660,000.00 | 496,659.00 | 75% | | | | | | |
| 2 | Puttalam | 805,000.00 | 629,443.00 | 78% | | | | | | |
| 3 | Colombo | 1,158,000.00 | 778,726.00 | 67% | | | | | | |
| 4 | Gampaha | 890,912.00 | 635,344.00 | 71% | | | | | | |
| 5 | Hambantota | 835,000.00 | 751,484.00 | 90% | | | | | | |

Special activities conducted-

Walking paths were constructed in the Hendala hospital as an instigation by Mr. Rene Staeheli, Director, FAIRMED FOUNDATION during his visit in May, to improve accessibility for wheel chair users in the hospital.

Photographs from before and after the construction of pathways













Mr. Rene Staeheli declared the opening of the walking path at Hendala Hospital.





Throughout the year 2014, the FAIRMED office in Sri Lanka had entertained many visitors from overseas. In May, Mr. Rene Staheli and Ms. Laura Salvato from FAIRMED Head Office, Bern, Switzerland visited Sri Lanka and participated in a Progress Review meeting chaired by the Deputy Director General of Public Health Services, Dr. Sarath Amunugama.





A visit was paid by Mr. Erik Post in June & September and Mr. Roel Faber in September to discuss and develop the Leprosy Post Exposure Prophylaxis (LPEP) documents including the Strategic document for Sri Lanka.

During the month of November a team from Nepal visited for a Study Tour and Mr. Madan Rimal, Director, Social Welfare Council, Government of Nepal and Mr. Buddhi Thapa and Mr. Bishnu Adhikari from INF Head Quarters participated in this study tour.

Ms Mirjam Staheli and Ms Theresia Busser from Bern FAIRMED Head office visited Sri Lanka in December, to obtain more information regarding FAIRMED, Sri Lanka as well as to visit a few leprosy projects.



Financial and programme monitoring

Quarterly review meetings were held in the Districts to discuss the progress of activities and in addition the Anti Leprosy Campaign conducted review meetings with the participation of FAIRMED FOUNDATION.





Review meeting at RDHS Hambantota

Review meeting at RDHS Ampara

Utilization of funds in the districts in 2014 (in LKR by Cost Center)

In the year 2014, the fund utilization for Leprosy control activities in the Anti Leprosy Campaign and the Districts have been more than 50%.

| District/ Project/ Cost centre | Amount Budgeted in Plan of Action | Total Amount Released as Requested | Total Utilized | % Utilization |
|---|---|--|----------------|---------------|
| Ampara | 4,667,700.00 | 4,531,218.00 | 2,856,828.00 | 63% |
| Puttalam | 4,795,650.00 | 4,341,120.00 | 2,457,883.00 | 57% |
| Colombo | 6,172,000.00 | 5,717,430.00 | 2,959,889.00 | 52% |
| Gampaha | 4,669,475.00 | 4,263,335.00 | 2,702,265.63 | 63% |
| Hambantota | 4,858,175.00 | 4,290,156.00 | 2,612,284.00 | 61% |
| Anti Leprosy Campaign (ALC) | 4,932,448.00 | 4,176,183.00 | 2,466,503.00 | 59% |
| Sri Lanka Medical Association (SLMA) | 1,000,000.00 | 1,000,000.00 | 48,045.50 | 5% |



Lessons Learnt

While keeping true to our mission that even the poorest gets the attention they deserve, FAIRMED FOUNDATION came face to face with a chain of new challenges during the monitoring and backstopping activities of the five districts. While further perusal revealed that FAIRMED FOUNDATION, Sri Lanka had learnt a few lessons throughout the year.

- 1. Limit the number of activities identified according to the Plan of action:

 It was evident that given the time frame and district capacities, the yearly activities had to be restricted as more priority had to be given for the Dengue outbreak which was a National concern.
- 2. FAIRMED FOUNDATION worked with a cross section of leprosy teams at district level, where the understanding and commitment levels invariably varied. This resulted in the completion of district activities being stunted at different levels.
- 3. Districts teeming with different level staff capacities, was also a determining factor for the variations in output per district. This inconsistency affected FAIRMED's operations significantly.
- 4. Working with the districts, FAIRMED FOUNDATION realized that the districts had to abide by the many rules and regulations imposed by the government. These restrictions curtailed the districts in conducting their programmes effectively.



Future

FAIRMED FOUNDATION's dedication will not stop at just the increase of the District Leprosy Team capacities, but will continue in the form of giving sound strategic assistance and technical backstopping for each of the five districts. This we hope to acquire by conducting model leprosy programmes in the districts.

During the year 2015, we will be partnering with the Anti Leprosy Campaign, Ministry of Health in conducting an operational research on Leprosy Post Exposure Prophylaxis and hope to be of assistance to them in any task to come.